AIRLINE SAFETY

Annual Fatalities by Aircraft Type:





Passenger 367

Helicopters 213

Gliders

Gyroplanes

0 500

Number of Fatalities (10-Yr Avg)

Source: http://www.planecrashinfo.com/accidents.htm

U.S. Passenger Flight Accidents (2015-2021):

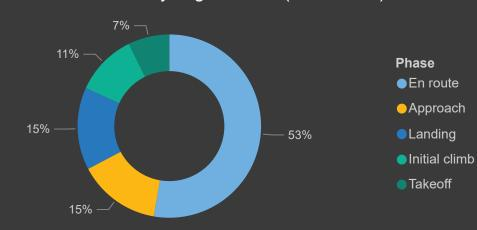
Flight type

☐ Cargo
Passenger

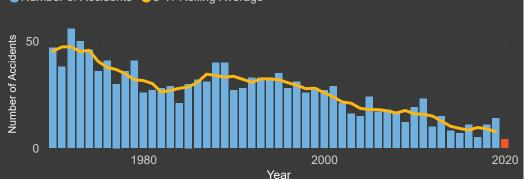
% Accidents by Flight Phase (2015-2021)

Alaska

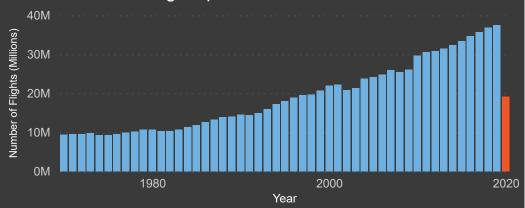
2 Lower 48



Fatal Accidents: Passenger Flights by Year Number of Accidents 5-Yr Rolling Average



Total Number of Flights per Year



Fatal Accidents per Million Flights



NOTE: Number of flights drastically reduced due to COVID-19 pandemic.